# **GT Fleet Electrification**

Carbon Reduction Challenge

Jason Juang, Sam Wombough, Bryce Smith, John Schmidt





#### Overview

#### Main Recommendations

 Transition all Georgia Tech Ford Transits, F-150s, Rangers to electric alternatives over a 20 year period

 Install necessary EV infrastructure to support vehicle transition Total Carbon Reduced: **2,121** Metric Tons of CO2 equivalent Reduced

Total Cost Savings: \$951,041 in reduced fuel costs\*



\*from early retirement as opposed to electrification at end of life

## **Background & Motivation**

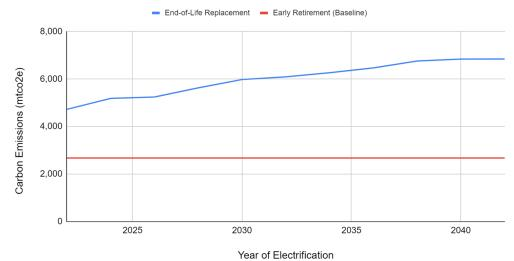
- Olimate Change
- Electrify GT
- Benefits of Electrification
- GT Fleet Electrification Project

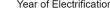




#### **Carbon Reduction**

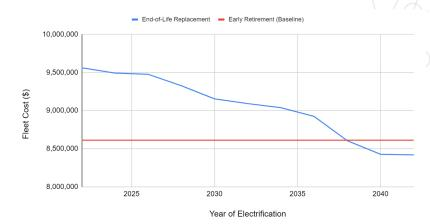
- Early Retirement:-4,171 mtco2e
- End-of-Life (2022):-2,121 mtco2e





### **Cost Savings**

- Fleet Cost
  - Cost of vehicle replacement + cost of fuel over 20 years
- Early: \$8,611,188
  - Vehicle Cost ↑↑↑↑, Fuel Cost ↓↓
- End-of-Life: \$9,562,229
  - Vehicle Cost ↑↑↑↑, Fuel Cost ↓
- Pessimistic Estimates
  - Neglects tax rebates, short-term
    - EV price decline, and increasing cost of gasoline



#### Co-Benefits

- Air Quality Improvements
  - Reduction in PM2.5 exposure, lowering respiratory diagnoses

- Lower Maintenance Costs
  - Maintenance of electric powertrains over conventional combustion engine drivetrains is cheaper

- Pioneer in Campus Electrification
  - GT sets a precedent as one of the first campuses to electrify their fleet vehicles

#### Next Steps

- Evaluate electrification beyond Ford F-150s, Rangers, and Transits
- Roadblock to Adoption: Initial fixed cost of EVs and EVSE
- Partial Solution: Rectify vehicle usage data gap
  - Strengthen accuracy of overall projection
  - Recommend optimal order of electrification
  - Include elimination/partial replacement

Propose to GT administrators to build off of the GTPD electrification pilot program